
JAZZ GLASS KEYS

An extraordinary versatile mosaic, Keys brings linear elegance to our Jazz Glass collection. Perfect for both horizontal and vertical orientation, and for patterning with multiple colors. Offered in Dizzy Plum, Pink Lady, Café Crème, Parish Purple, all glossy, and iridescent Moonbeam Matte. Keys is an artisanal glass mosaic. Higher contrast grouts may accentuate the slight variations intrinsic to hand-cut glass.



ARTISTIC TILE

JAZZ GLASS KEYS




Cafe Creme Recommended Grout color: Polar White

Parish Purple

Silver Shimmer

Recommended Grout color:



Dizzy Plum Recommended Grout color: Charcoal Dust

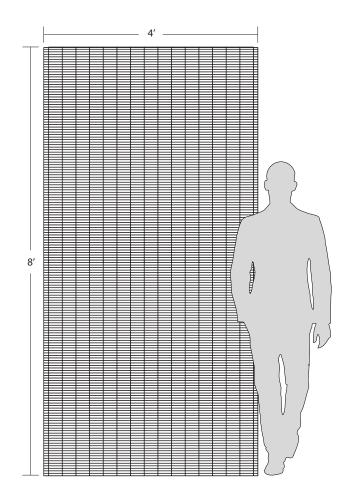
Moonbeam

Recommended Grout color:

Starlike EVO Crystal 700 White



Pink Lady Recommended Grout color: Polar White




APPLICATIONS										VARIATION	TAILORED TO CUSTOMIZATION
INTERIOR FLOOR	INTERIOR WALL	SHOWER WALL	SHOWER FLOOR	EXTERIOR FLOOR	EXTERIOR WALL	POOL/ FOUNTAIN	COUNTER TOP	FIREPLACE		V2 V3 V4	CAPPET CUTTING TIELD FINGH MOSAIC
Residential Light	All ¹	Yes, including steam ¹	Yes, including steam ¹	No	Yes²	No	No	Yes			SADDLE VANITY TOP WATERJET
INSTALLATION/MAINTENANCE										TAILORED	TOGLASS
SETTING MATERIAL	GROUT	GROUT JOINT	MEMBRANE	CAULK	SEALER	CLEANER	INSTALLATION INSTRUCTIONS	LAYOUT	DRY LAYOUT		
Ardex X77 White Microtec Fiber Reinforce Mortar ³	Ardex Fg Grout Unsanded. See recommended grout color above ⁴	As established on sheets	Ardex 8 + 9	Ardex SX	Not Required	AquaMix Concentrated Stone & Tile Cleaner	A.T. Guidelines	No	Optional ⁵		
NOTES											
² All except I ³ Alternate r Alternate n	 ¹ All except Moonbeam colorway- Dry application only ² All except Moonbeam colorway- no exterior wall application. ³ Alternate motor: Mapei Adesilex P10 White w/Keraply Additive or Mapei Kerabond White w/Keralastic Additive. Alternate motor for Moonbeam: Mapei Planicrete W or Litokol Litoelastic. 										
⁴ All except Moonbeam colorway- Tile Doctor Starlike EVO 700 Crystal. ⁵ Prior to installing, dry layout sheets next to each other to confirm satisfaction with blend.											SF/PC) 2" x 1/8"

Tech Note: This product is handmade from Tiffany-style art glass. The raw glass is 100% handmade and exhibits high color and tone variation per piece and from production lot to lot. The appearance of uninstalled glass mosaic is different than the final installed product. The semi-translucent Jazz Glass will be influenced by the choice of setting materials. A mockup to confirm mortar and grout selection is highly recommended. Grout color will greatly influence the appearance of the final installation. Grout color selection may be achieved by filling the joints with dry grout powder. Whether on installed mosaic or uninstalled mosaic sheet placed on white background.

ARTISTIC TILE

JAZZ GLASS KEYS

IMPACT OF GROUT COLOR



ARTISTIC TILE